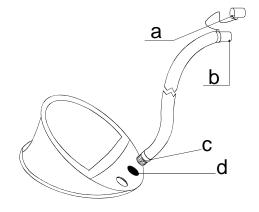
INFLATION SYSTEM

The inflation system is composed of:

THE STANDARD FOOT PUMP

- a. connecting tip
- b. hose end piece
- c. hose base
- d. outlet for inflation

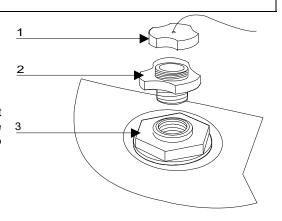


THE STANDARD VALVES

(1) cap (2) valve insert (3) base

To activate the standard valves into INFLATION position:

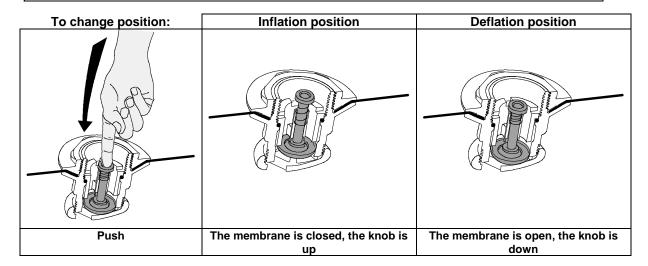
- Free the valve insert from its protection.
- Unscrew the valve cap.
- Screw the valve support onto its base (screw it tight but without exaggeration, not to deteriorate the screw thread) and check that the valve cap stays accessible.



TO DEFLATE:

Unscrew the valve support from its base

THE "EASY-PUSH" VALVES



NOTICE:

To screw or unscrew the valve caps, turn without pressing or forcing (this could unscrew the inner valve system).